## Lobe Pumps Series 800 Models APLB800FM

#### APPLICATION:

Transport of foaming and delicate fluids with a wide range of contents and viscosities. Inlet/ Outlet rotation possibility. They are equipped with a safety device against overloading the outlet pressure. The pumps of this series have stainless steel casing details and rubberized rotors.



### **STANDARD EQUIPMENT:**

Pump with own geared body connected to the standard drive.

Pump unit place on stainless steel trolley Steel materials in contact with product AISI 316 Helical Three Lobes EPDM, FDA certificated

Stainless steel control cabinet including Inverter Flow \*Other Options on Request reverse

Two pieces safety anti over load pressure switches for each direction

Standard Inlet / Outlet: male union joints DIN 11851

Power supply 3ph 400V 50Hz

### **OPTIONS:**

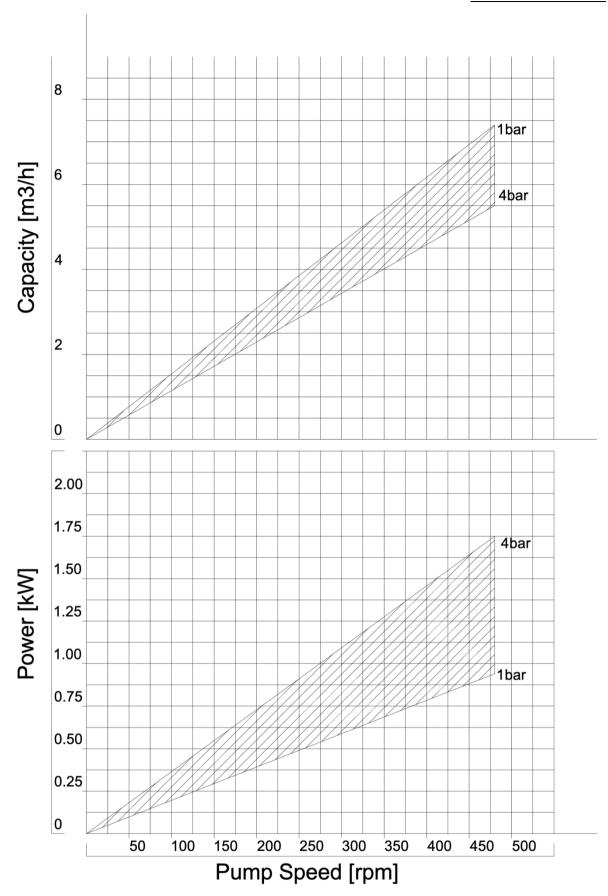
Shut off valve with electro- actuator Anti-dry running protection Motor Servo- ventilation

\*RC - Remote control (Full control)

Connection: Garolla, SMS, Macon, Clamp, etc.

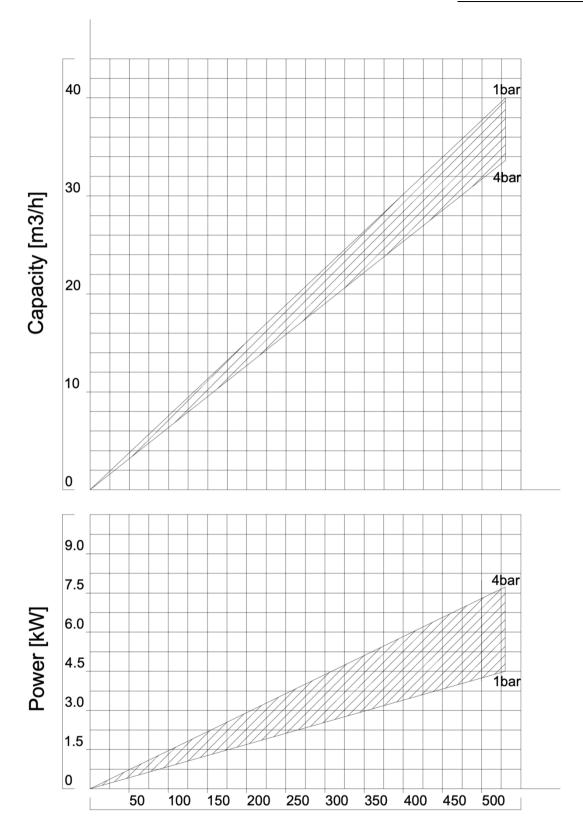
| Technical Parameters |                        |                     |                |     |                                   |              |        |
|----------------------|------------------------|---------------------|----------------|-----|-----------------------------------|--------------|--------|
| Model                | Capacity               | Nominal<br>Pressure | Electric Motor |     | Connection                        | Tomonoroturo | Moight |
|                      |                        |                     | kW             | RPM | Connection                        | Temperature  | Weight |
| APLB811              | 5.0 m <sup>3</sup> /h  | 4.0 bar             | 1.50           | 460 | male union<br>joints DIN<br>11851 | +2 ÷ +85°C   | 110 kg |
| APLB813              | 35.0 m <sup>3</sup> /h |                     | 7.50           | 530 |                                   |              | 250 kg |

### Characteristic Curves of the Lobe Pumps Series 800 Model APLB811



<sup>\*</sup>with fluid – water at temperature 20 °C.

<sup>\*</sup>with pipes equal with pump's connections.



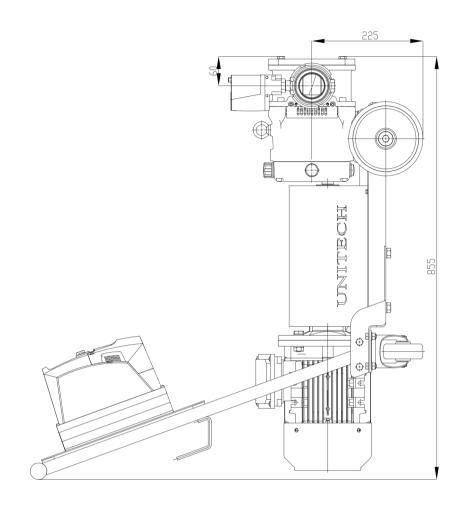
Pump Speed [rpm]

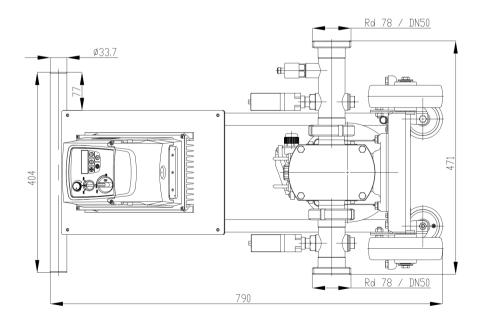
<sup>\*</sup>with fluid – water at temperature 20 °C.

<sup>\*</sup>with pipes equal with pump's connections.

## Dimensions of the Lobe Pumps Series 800

# Model APLB811





## Dimensions of the Lobe Pumps Series 800

# Model APLB813

